



225lb Nutrition Guide & Weekly Meal Planner

Six Week Transformation challenge

225 lb



WELCOME to our transformation challenge. We couldn't be more excited to have you here!

This meal plan is carefully put together to ensure that you will see maximal results in weight loss AND have variety for all of your meals for these upcoming 6 weeks. The diet is flexible but rigid, because it's key to eliminate poor eating habits before moderating and automating.

As a reminder, this is all part of our complete transformation process towards what would be a complete lifestyle change that consists of three parts.

This is the first part, **Transformation**.

After that, comes step two, Habit Formation.

Then step three, Identity Association .

*If it's not on the meal plan or recipe book in its exact portions, you **cannot** have it*

Ingredients are color coded:



 \bigcirc

APPROVED CONDIMENTS & SPICES

Pink Himalayan Sea Salt **Black Pepper Red Pepper Flakes** Chili Powder Cayenne Pepper Powder Garlic Powder Paprika Smoked Paprika Cumin Ground Cumin Oregano Coriander Majoram **Dried Bay Leaves** Dried Sage Cilantro Basil Turmeric Vinegar Low Sodium Soy Sauce Hot Sauce Sriracha Mustard Lemon Juice

Before beginning the meal plan and making any of the recipes, you MUST purchase a food scale and be ready to weigh everything out in its exact portions.







SAMPLE

LUNCH

Fat: 1/4 cup of peanuts

Protein: 6 oz of Turkey Breast

Veggies: 1 Cup

of Asparagus

Þ

SAMPLE

SHAKE

Protein:

1.5 Scoop of

Protein Powder

Ρ

SAMPLE DINNER

Carbs: 1.5 Med

3 oz Shrimp & 3 oz of Tilapia

Veggies: 1 Cup

of Cauliflower

Baked Potato

Protein:

С

Ρ

V

0

SAMPLE

SHAKE

Protein:

O

1.5 Scoop of

Protein Powder

SAMPLE DAY

SAMPLE

BREAKFAST

Carbs: 1Cups

Protein: 1 Cup

0% Greek Yogurt

Veggies: 1 Cup

Green Beans

Dry Oats

С

Þ



SHOPPING LIST



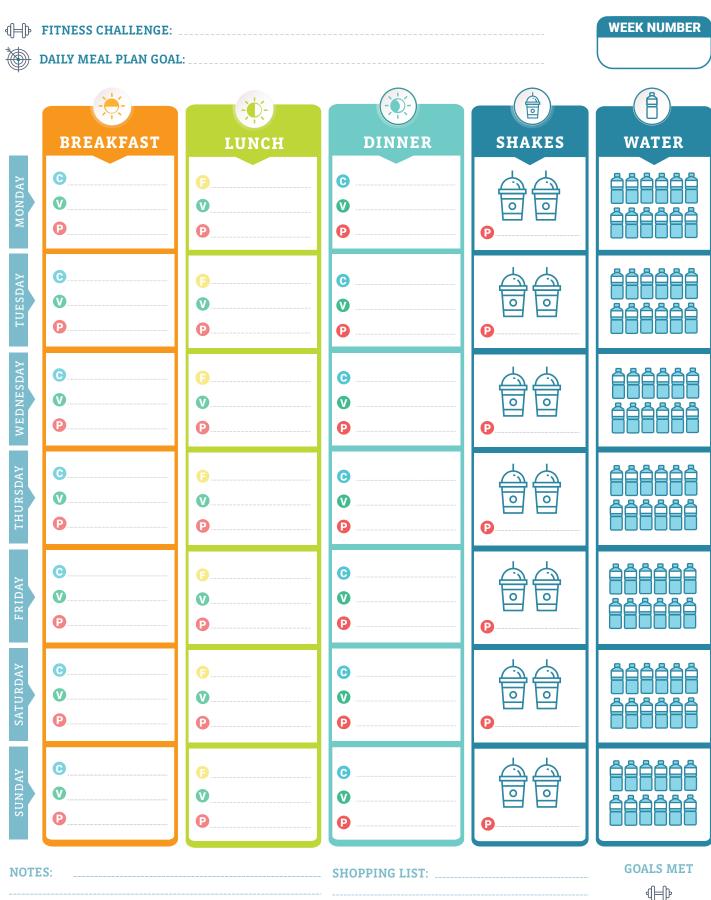
Protein Powder Should Have 20+ Grams of Protein/Scoop and Less Than 120 Calories

QUICKTIP: Always Circle Around Store Perimeter For Veggies & Meat!


STEP 1: Make a list of all of teh food and spices you will need for the week. STEP 2: Plan a time to go grocery shopping and do all the cooking. STEP 3: Execute!

NOTES:	SHOPPING LIST:



















*



"I'm still hungry..."

It's crucial to understand difference between hunger vs. the desire to eat. The latter has many underlying reasons behind it (stress, habit, pleasure, etc.). Drink lots of water first to make sure you're actually hungry and not just wanting to eat. If still hungry, add an extra portion of veggies to your meals! If this persists, talk to your accountability coach and we'll modify it.

"I'm still hungry even after drinking water AND adding a portion of veggies to my meals."

Reach out to your accountability coach and we'll see if it's important for us to modify it.

"I'm pretty constipated ... "

Constipation is often caused by a lack of fiber in your diet, so make sure you're eating whole grain vs. simple carbs, anything brown (for example brow n vs. white rice) and more vegetables. Make sure you're drinking enough water also!

"I feel bloated ... "

Bloat is caused by a build-up of gas in your Gastrointestinal tract and is often caused by your body

retaining more water (because it thinks you're lacking it). Solution is eating whole grain food and actually drinking more water.

"I feel very full, is this normal?"

The program is packed with foods that are high in volume and nutrient dense. Compared to processed food, it's much much more fillings when you compare them calorie to calorie. This is normal and your stomach will get used to it.

"Can I mix and match food?"

Yes but it's crucial you have the correct number of servings and types of food (Protein, Carbs, or Fat)

every day but as long as you mix & match it correctly you're good! For example, instead of 6 oz of chicken breast (Protein), you'd rather eat 3 oz of tilapia (Protein) and 3 oz of turkey breast (Protein).

"Can I switch my meals up? For example my lunch with my breakfast?"

You can switch it around all of the meals however you'd like as long as you hit the required types of food in its exact portions daily. For example, for lunch you have 1 Protein, 1 Fat, 1 Veggie meal and you decide that you want to swap with breakfast which is 1 Protein, 1 Carbs, 1 Veggie meal. Go ahead and do that!

"This isn't on the meal plan but can I have this...?"

NO unless it has 0 calories because the meals and recipes have been selectively chosen to ensure

optimal weight loss & transformation. It's important to eliminate bad habits/choices first before we moderate. This meal plan is made to be flexible but it's highly calculated and is only for 6 weeks, so stick to it!

"How was this meal plan designed?"

Around the fact that a person needs variety (choices, tastes) and certainty (weight loss inducing) in their diet. It's strict but it's necessary to see transformative results. Only after this we can work on how do we now sustainably make it a lifestyle.